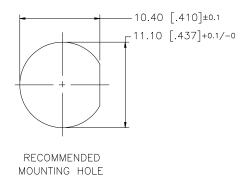
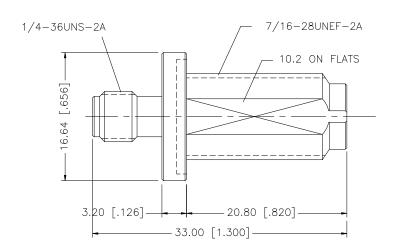
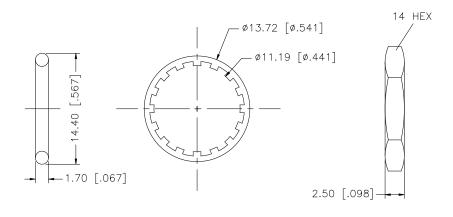
| REV. | DATE     | ECR NO. | DESCRIPTION                             |
|------|----------|---------|---|
| NC   | 10/14/01 | _       | INITIAL RELEASE                         |
| Α    | 03/26/09 | 100088  | ADD TOLERANCES TO MOUNT HOLE DIMENSIONS |







|   |             |              |         |     | UNLESS OTHI<br>IN MILLIMET<br>INCHES AND |
|---|-------------|--------------|---------|-----|--|
|   |             |              |         |     | UNL<br>TOLER/                            |
| 6 | HEX NUT     | BRASS        | NICKEL  | 1   | 0.5                                      |
| 5 | LOCK WASHER | PHOS. BRONZE | NICKEL  | 1   | 8 -<br>30 -                              |
| 4 | GASKET      | SILICONE     | RED     | 1   |  |
| 3 | CONTACT PIN | BER. COPPER  | GOLD    | 1   | UNL<br>TOLE                              |
| 2 | INSULATOR   | PTFE         | NATURAL | 1   | .020                                     |
| 1 | BODY        | BRASS        | NICKEL  | 1   | .315 -<br>1.180 -                        |
|   | DESCRIPTION | MATERIAL     | FINISH  | QTY | DO N                                     |

| IN | MII | LIME | TERS. | DIM  | ENSIO<br>TOME | NS | IN  | []   | AR | Ē | IN |
|----|-----|------|-------|------|---------------|----|-----|------|----|---|----|
|    |     | LINI | FSS   | ОТНЕ | PWIS          | F  | SPF | CIFI | FD |   |    |

## UNLESS OTHERWISE SPECIFIED TOLERANCES FOR MILLIMETERS ARE: 0.5 - 8mm ± 0.20mm 8 - 30mm ± 0.40mm 30 - 120mm ± 0.50mm

## UNLESS OTHERWISE SPECIFIED TOLERANCES FOR INCHES ARE: .020 - .315 = ± 0.007" 315 - 1.180 = ± 0.015"

| l | $.020315 = \pm 0.007$ "       |  |  |  |  |  |
|---|-------------------------------|--|--|--|--|--|
| ł | $.315 - 1.180 = \pm 0.015$ "  |  |  |  |  |  |
| 1 | $1.180 - 4.724 = \pm 0.020$ " |  |  |  |  |  |
| l |                               |  |  |  |  |  |
| Γ | DO NOT SCALE DRAWING          |  |  |  |  |  |

| E<br>r. | APPROVALS         | DATE     |  |  |  |
|---------|-------------------|----------|--|--|--|
|         | DRAWN GRS         | 03/26/09 |  |  |  |
|         | CHECKED           |          |  |  |  |
|         | ISSUED            |          |  |  |  |
|         | SHEET 1 OF 1      |          |  |  |  |
|         | CAD FILE          |          |  |  |  |
|         | C:/242/242178.DWG |          |  |  |  |

## **Amphenol Connex**

PART DESCRIPTION

SMA FEMALE TO TNC BULKHEAD FEMALE ADAPTER

SCALE NA

|              | PART NO. |            | 242178 |  |
|--------------|----------|------------|--------|--|
| 2/242178.DWG | DWG. NO. | 242178.DWG |        |  |

## **Mouser Electronics**

**Authorized Distributor** 

Click to View Pricing, Inventory, Delivery & Lifecycle Information:

 $\frac{\text{Amphenol}}{\frac{242178}{}}$